PREPARATION & PREVENTION

Navigating Wildfires

PROVIDED BY: BAMBOO INSURANCE

Being prepared for disastrous events, such as wildfires, is crucial for your safety - and your safety is our priority. In this guide, you'll find resources, tips, and information on what to do in the event of a wildfire.


What you'll find in here

Click the topic for quick navigation to the section.

- ✓ How to file a claim
- How to prep for a wildfire
- How to help prevent & reduce impact of a wildfire
- What to do after a wildfire
- Preparing to file your claim after a wildfire

IF YOU NEED TO FILE A CLAIM, CALL US ASAP AT

(877) 333-6938





Prepping for a wildfire

Have an evacuation plan

- Designate an emergency meeting location for family and/or friends outside the fire or hazard area.
- Identify different escape routes.
- Train the family on how to use fire extinguishers and how to safely shut off your gas, electricity, and water.
- Practice the entire drill with your family.
- Set up an evacuation plan for your pets.
- Designate an out-of-area friend or family member as a main point of contact should local communications get knocked out.
- Ensure that your vehicles always have sufficient gas during wildfire season.
- Conduct an annual insurance check-in and ask for an outline of what your insurance policy covers, and adjust to ensure you have adequate coverage in the event of a wildfire (even renters).

Some evacuation centers don't allow pets. Check sites like Petfinder Shelter for local animal shelters that align with your evac plan.

HAVE WHAT YOU NEED

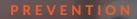
Unexpired fire extinguishers

Smoke detectors in every room

List of emergency contacts

A wildfire tracker app, like Watch Duty, to keep updated on the fire's whereabouts

Assemble an Emergency Supply Kit



Preventing wildfire from spreading to your home

HAVE DEFENSIBLE SPACE

Create a buffer between your home and any grass, trees, shrubs, or wild-land area. This space will help to slow or stop the spread of wildfire to your home, while also reducing heat exposure to support a safe evacuation.

REMOVE POTENTIAL HAZARDS

Consistently clear debris from your roof, gutters, and grounds.

PREPARE YOUR HOME

Install vulcan vents

Prevent dangerous embers from entering the ventilation areas of your home.

Upgrade windows and doors

Dual-pane windows, which include a pane of tempered glass, provide additional fire resistance.

Install gutter guards

Eliminate debris build-up from leaves, needles, pests.


Double-check your roof

Materials such as composition, metal, clay or tile, are optimal roofing materials for fire prevention.

HAVE THE RIGHT LANDSCAPING

- Prune trees so the branches don't touch or hang over your house
- Allow space between the house and shrubs when planting
- Choose fire-resistant plants keep them healthy, and avoid flammable mulches
- Dispose of debris
- Keep your lawn low and well irrigated

Find ideas for fire-resistant plants here.



What to do after a wildfire

- Check with fire officials before attempting to return to your home
- Wear a tightly fitted respirator
- Use caution when re-entering a burned area
- Check the exterior for hot spots and smoldering stumps
- Check the roof for sparks and embers
- Avoid using candles, gas, propane, wood-burning stoves, fireplaces, aerosol sprays, and frying and smoking

IF THERE'S DANGER

Contact your homeowner's insurance company to begin the claim process

IF THERE'S DAMAGE

Call 911

PREPARING TO FILE YOUR CLAIM



Video or photograph each room, including your garage, ensuring to capture the damage



Describe your home's contents in the video or document to support photos, remembering to note important or expensive items.



Have receipts for major purchases, if possible.

